

How to migrate app Domain ?

Migrating a domain for an application can be a complicated process, but it is an important step in ensuring that your website or app is accessible to your users.

Prerequisites :

You must have an Active Server and Active site. You can jump to the tutorial section if the above conditions are proper, Or first follow the links below to set up the prerequisites.

How to install a Server

How to Setup a Site

Tutorial :

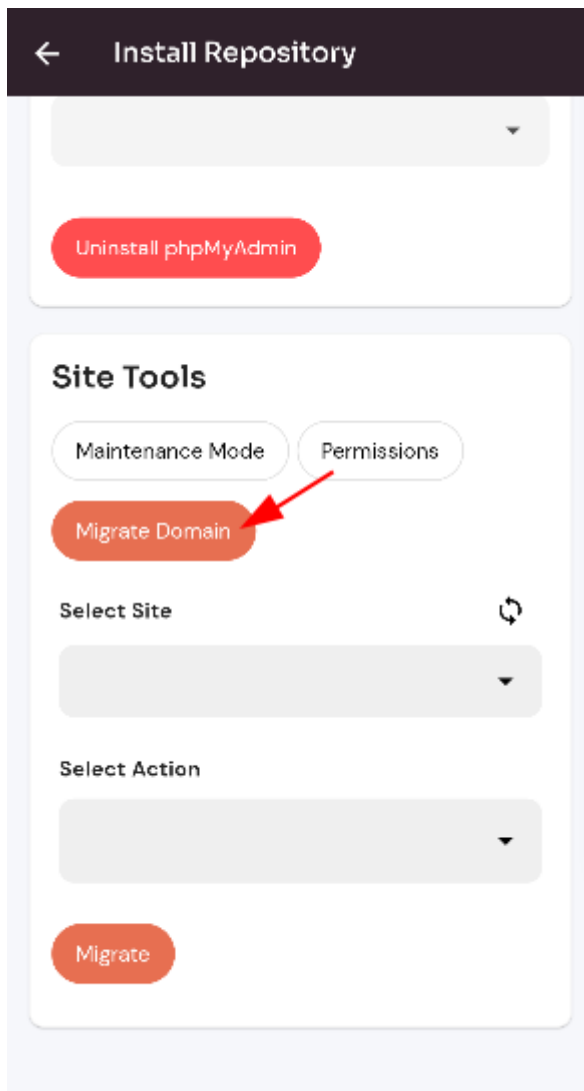
You can watch the Video or Continue reading the post.

<https://www.youtube.com/embed/FOp64nVszFk>

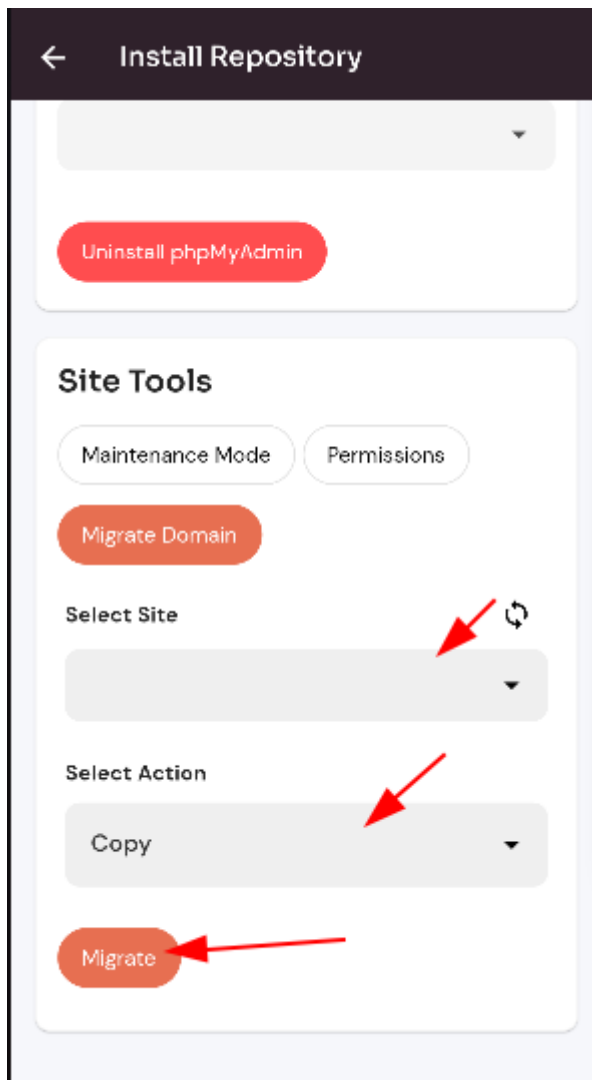
Enable Permission on a Site :

Navigate to the site Dashboard (Use this link to view How to Navigate)

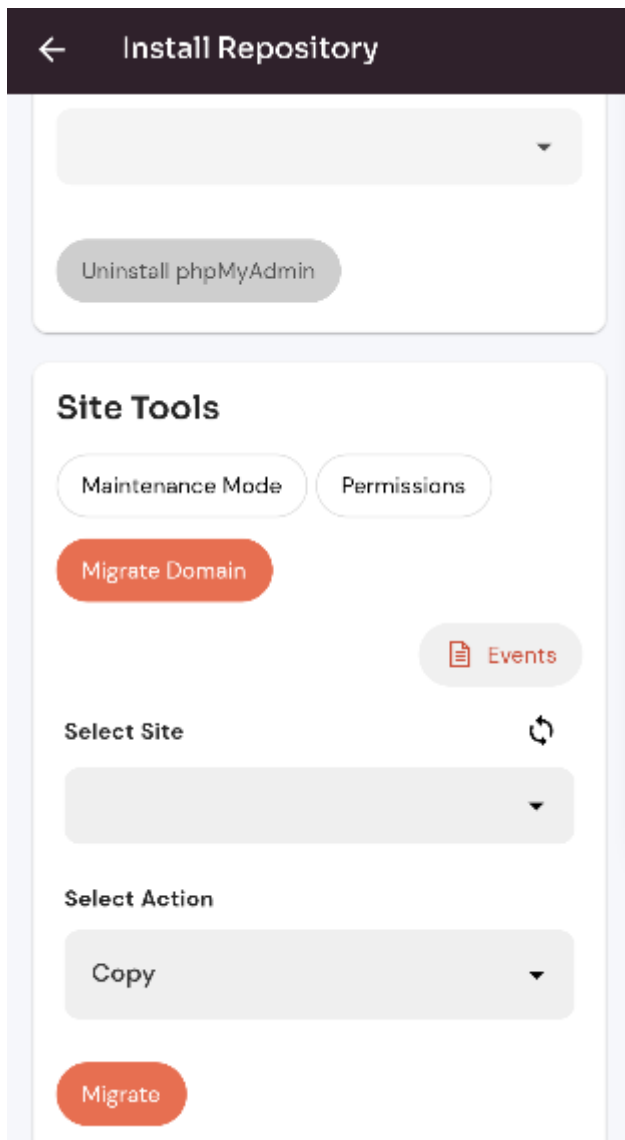
Click on the "Migrate Domain" button.



Selected drop-down data and Click on the Migrate Domain button.



Here, you can see the Migrate Domain successfully.



Looking for Web Instructions?

Available at <https://kb.cloudpanzer.com/books/web-portal/page/how-to-app-migrate-domain>

Revision #8

Created 26 December 2022 05:23:00 by Admin

Updated 2 September 2023 07:13:58 by Admin